
## Pressure Membrane

Plug and play with MITCH

221e~



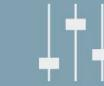
## key features



Force Sensing Resistors



Thin and flexible



Customizable



Easy to use

## applications



Plantar pressure mapping



Gait analysis



Post-injury recovery




Postural monitoring



Sport

## **Supported Operating Systems**



Plug and play with Datasheet



DOWNLOAD

