





MOBILE WORKSHOP

based on **Volkswagen Crafter**

JET WASH TRUCK









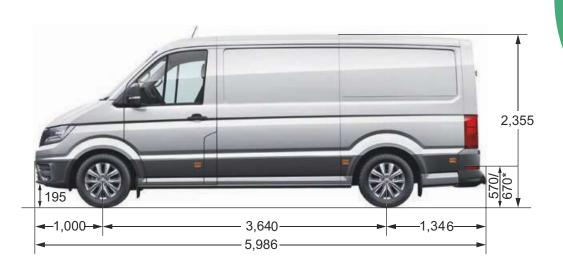
FEATURES

- 16 kW Electrical Generator
- 100 lt 3kW compressor
- 300 lt boyler 65°C
- 45 It boyler 95°C
- · Liquid aspirator 550 lt
- Liquid recovery sheet 10 m x 4 m (40sqm)
- Water pump at 23 lt/min
- Water tank at ambient temperature 350 lt
- · Control panel
- · Water and Air tubing roll up
- · Low pressure Nitrogen roll up
- · Electric wire roll up
- · Internal lighting system
- · External environment lighting
- · Stair storage area
- · roof rack
- · Airport lighting for traffic integration

3









TOTAL VOLUME	WORKSHOP/OFFICE AREA	TECHNICAL AREA
4,606x1,832x2,189 mm	1,800x1,832x2,189 mm	2,806x1,832x2,189 mm

FEATURES

- Desk
- Counter equipped with complete tool drawers, vice, containers and shelves
- Lighting
- · No need of external support







MOBILE WORKSHOP

based on Mercedes Sprinter







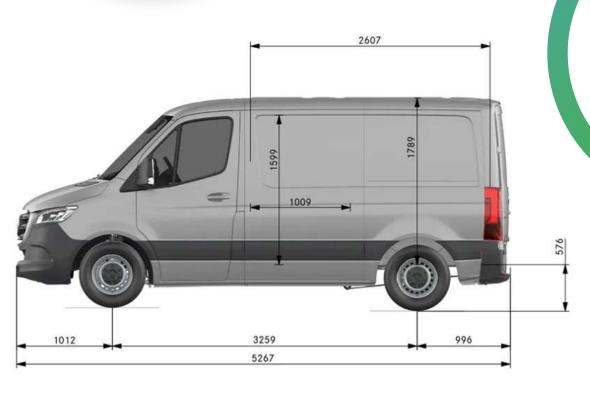


FEATURES

- Phenolic floor
- PVC or Wood panels
- Electric generator
- Compressor
- Air piping roll up
- Internal led lighting
- 220V electric system
- Shelves
- Work vice with removable support
- Working desk
- External logos and lighting

5







GROSS WEIGHT	MAX ROOF LOADING CAPACITY	MAX TOWABLE LOAD (BR/N.BR)	OVERALL DIMENSIONS	INTERNAL DIMENSIONS
5,500 Kg	150 Kg	2,000/750 Kg	2.642x5.267x2.175 mm	2.607 x2.732 mm

FLOOR HEIGHT	INTERNAL WIDTH	MAX LOADING DIMENSION (INTERNAL USEFULL DIMENSION DUE TO WHEEL)
572 mm	1.787 mm	1.412 mm

LOADING SURFACE	LOADING` VOLUME	TURNING ARCH	TURNING DIAMETER
4.357 m ²	8.8 m ³	13 m	12.2 m







MOBILE WORKSHOP

based on Doblò Cargo





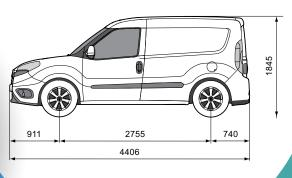
FEATURES

- 220v electric generator
- 1 kW Inverter
- · External electrical plug
- Additional battery
- 220v internal plugs
- · Internal led lighting
- Office area useful for:
 - a) pc
 - b) printer
 - c) router
- Nitrogen cylinder storage area
- Nirogen low pressure gas system:
 - a) pressure regulator
 - b) piping roll on
 - c) rapid plugs
- · Working area
 - a) Drawers
 - b) Dirty fluids storage area
 - c) Pockets for cylinder
 - d) Recovery tanks for waste liquids
- External lighting
- Roof rack
- · Automatic stair carrier
- Tow hook
- Rear Air conditioned area
- External logos and lighting

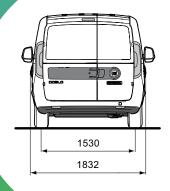
7











WHEELBASE	EXTERNAL LENGHT	EXTERNAL WIDTH	EXTERNAL HEIGHT
Da 2,755 a 3,105 mm	Da 4,406 a 49,81 mm	Da 1,832 a 1,872 mm	Da 1,845 a 2,125 mm

LOADING VOLUME

LENGHT	WIDTH
Da 1,820 a 2,300 mm	Da 1,714 a 1,818 mm
HEIGHT	LOADING HEIGHT

LOAD COMPARTMENT CAPACITY

VOLUME	TOTAL CAPACITY
3,4 - 5,4 m ³	Da 705 a 1,035 m³



