

## Range Extender REX 180 Product description

The powertrain energy generation system that will enhance your cruising experience hearing only the sound of the wake



#### MODULARITY

Easy and flexible platform, which can be customized to any specific need



#### HIGH PERFORMANCE PROPULSION

Compact and powerful range extender specifically designed for marine propulsion



#### HIGH EFFICIENCY

Minimizing fuel consumption, always using the system at its maximum efficiency

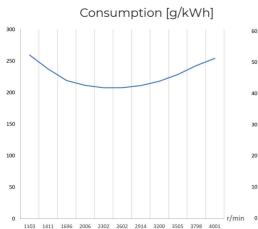


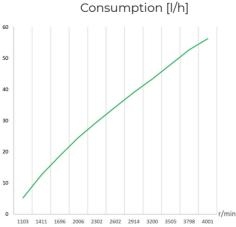
#### LOW NOISE

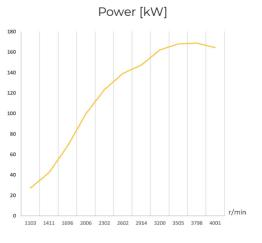
Noise and vibrations reduction for the best boating experience

### **REX 180**

Nominal Voltage	400Vdc	Certifications	RINA/DNV-GL
Output Power	180 kW	Dimensions (L x W x H)	1550 x 976 x 881 mm
Control Unit	Automatic	Weight	550 kg*











# Power Management System Smartbox Product description

The powertrain centerpiece that controls DeepSpeed jets and power distribution



#### MODULARITY

Easy and flexible platform, which can be customized to any specific need



#### ALWAYS@SEA

Advanced energy management system



#### ALWAYS@HOME

System designed for improved reliability that will never let you down



#### REDUNDANCY

Increased system's reliability to operate in any condition

## Smartbox

Operating voltage range 300-450Vdc

Control-Unit and proprietary control software

Integrated DC-DC 12V 3kW output

Total control security system

Liquid cooled

Dimensions (L x W x H): 658 x 646 x 475 mm

Weight

90 kg





## Battery SafeLi Product description

World's first Fireproof, heavy duty, high density battery, specific for marine environment



#### HEAVY DUTY

Innovative battery, specifically designed for heavy duty marine propulsion



#### **REMOTE DIAGNOSTIC**

Remote diagnostic also available via smartphone



#### FIREPROOF

Equipped with an innovative fire inhibition system



#### LIGHT AND POWERFUL

High energy density in a compact case



Nominal Voltage	400VDC	BMS	Proprietary
Minimum-Maximum Voltage	320-450 VDC	Charge/Discharge operating temp	-20/45°C
Available energy	83 kWh	Life cycles	>6000
Standard Charge	1C	Remote diagnostic	PC/Smartphone
Fast Charge	2C	Dimensions (LxWxH) 908	3 x 810 x 611 mm
Standard Discharge	1.5C	Weight	560 kg
Fast Discharge	3C	Weight (Fireproof)	620 kg